

Z- KONAMI®

KONAMI INC. LIMITED WARRANTY

Konami, Inc. warrants to the original purchaser of this Konami software product that the medium on which this computer program is recorded is free from defects in materials and workmanship for a period of ninety (90) days from the date of purchase. This Konami software program is sold "as is," without express or implied warranty of any kind, and Konami is not liable for any losses or damages of any kind resulting from use of this program. Konami agrees for a period of ninety (90) days to either repair or replace, at its option, free of charge, any Konami software product, postage paid, with proof of date of purchase, at its Factory Service Center.

This warranty is not applicable to normal wear and tear. This warranty shall not be applicable and shall be void if the defect in the Konami software product has arisen through abuse, unreasonable use, mistreatment or neglect. THIS WARRANTY IS IN LIEU OF ALL OTHER WARRANTIES AND NO OTHER REPRESENTATIONS OR CLAIMS OF ANY NATURE SHALL BE BINDING ON OR OBLIGATE KONAMI. ANY IMPLIED WARRANTIES APPLICABLE TO THIS SOFTWARE PRODUCT, INCLUDING WARRANTIES OF MERCHANTABILITY AND FITNESS FOR A PARTICULAR PURPOSE, ARE LIMITED TO THE NINETY (90) DAY PERIOD DESCRIBED ABOVE. IN NO EVENT WILL KONAMI BE LIABLE FOR ANY SPECIAL, INCIDENTAL, OR CONSEQUENTIAL DAMAGES RESULTING FROM POSSESSION, USE OR MALFUNCTION OF THIS KONAMI SOFTWARE PRODUCT.

Some states do not allow limitations as to how long an implied warranty lasts and/or exclusions or limitations of incidental or consequential damages so the above limitations and/or exclusions of liability may not apply to you. This warranty gives you specific rights, and you may also have other rights which vary from state to state.

This game is licensed by Nintendo for play on the



Official

Nintendo"

Seal of Quality

CONGRATULATIONS!

You have just purchased the authentic Konami home version of Castlevania, one of Konami's many original arcade hits. We suggest that you read this instruction manual thoroughly before playing the game.

INTRODUCTION/ HOW TO PLAY	•		. 4	
CONTROL FUNCTIONS	•		. 5	
THE SCREEN	•		. 6	
THE CREATURES		•	. 7	
THE WEAPONS	•		10	
MAP OF THE CASTLE			13	



INTRODUCTION GOOD EEEEVENING!

Step into the shadows of the deadliest dwelling on earth. You've arrived at Castlevania, and you're here on business:

To destroy forever the Curse of the Evil Count.

Unfortunately, everybody's home this evening. Bats, ghosts, every kind of creature you can imagine. You'll find 'em all over the place, If they don't find you first.

Because you've got to get through six monstrous floors before you even meet up with the Master of the House. Your Magic Whip will help, and you'll probably find a weapon or two along the way.

But once you make it to the tower, you can count on a Duel to the Death. The Count has waited 100 years for a rematch. He's ready. Are you?

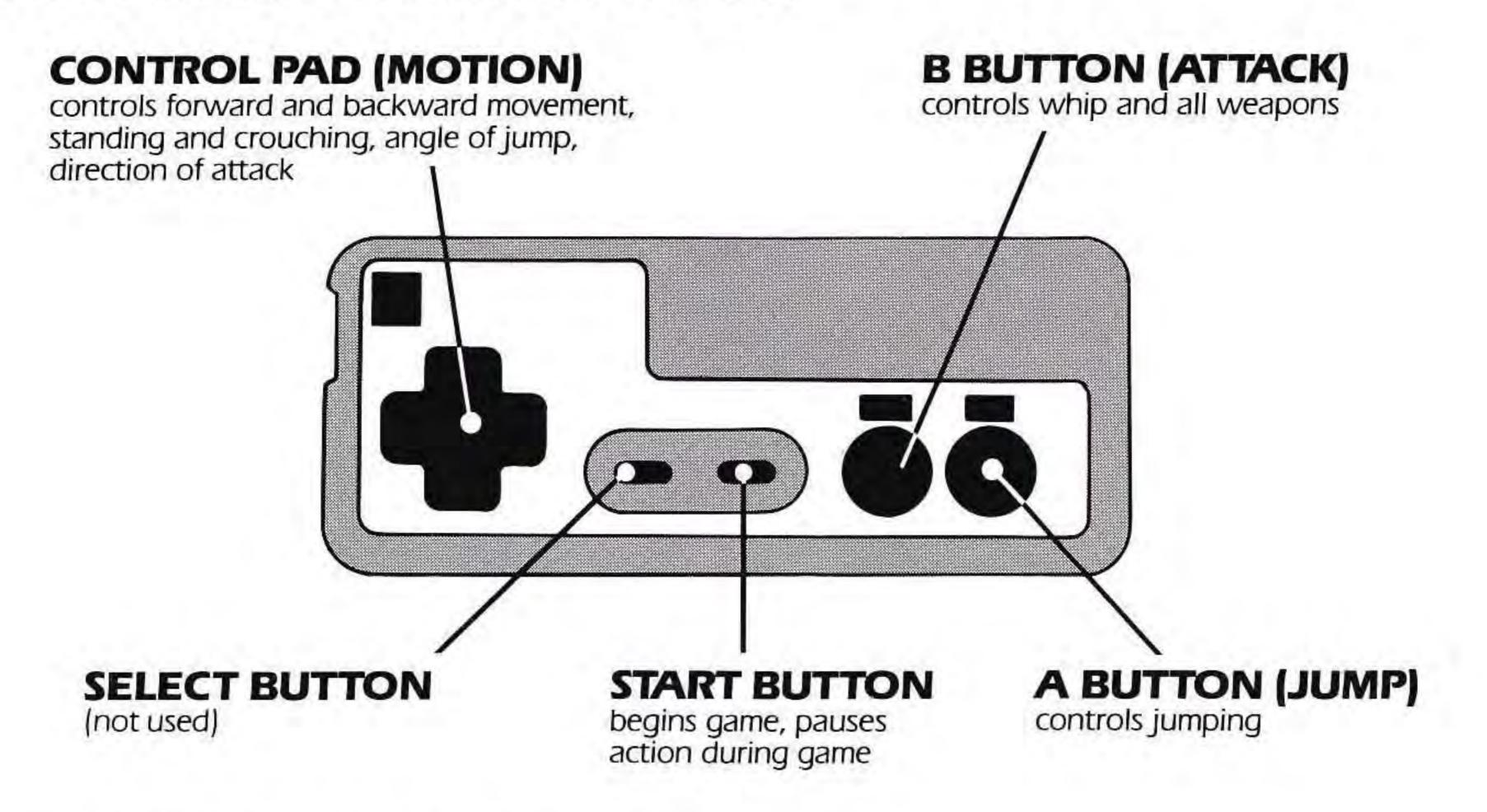
HOW TO PLAY

Castlevania can be played by one player.

The player must use Control (1).

The object is to move through the passages and stairways of the castle to reach the tower, dodging or destroying every creature in your path. Use the control, as directed to activate your Magic Whip and the other weapons you'll find along the way. And watch for secret doors! To begin, hit the START button, and your nightmare begins.

CONTROL FUNCTIONS



SAMPLE MOVES

TO JUMP DIAGONALLY: use 'A' Button and left/right Control Pad keys.

TO ACTIVATE WHIP: use "B" Button and left, right or down Control Pad keys.

TO ACTIVATE WEAPONS: use "B" Button and up Control Pad key.


TO CRACK WHIP OR FIRE WEAPONS: use "B" Button.

THE SCREEN

Score

Power Level Indicator

You begin each game with 3 "lives," and the indicator tracks the power remaining in each. As the creatures sap your strength, the indicator level drops. When it reaches "0," you lose one life.



Time

When the timer shows "0," you lose one life.

Weapons


Shows the latest weapon you've picked up and activated.

Enemy Power Level Indicator

Indicator tracks damage you've done to Head Creature in any given stage. When level drops to "O," the Creature is out of the game.

THE CREATURES

Destroy the creature for the point total shown. BONUS POINTS awarded for knocking out 2 or more creatures with one throw of a weapon.



VAMPIRE BAT 200 points



ZOMBIE 100 points



BLACK LEOPARD 200 points



FISH MAN 300 points



PHANTOM BAT 3,000 points




3,000 points



MEDUSA 300 points



RAVEN 200 points



BLACK KNIGHT 400 points



WHITE SKELETON
300 points



RED SKELETON 400 points




EAGLE 300 points



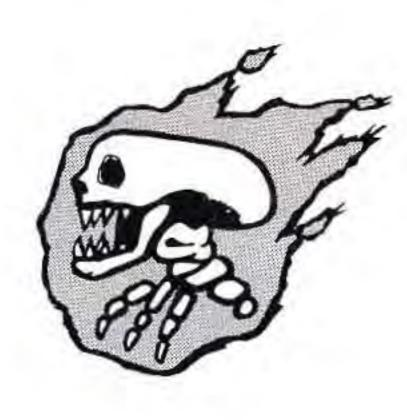
HUNCHBACK 500 points



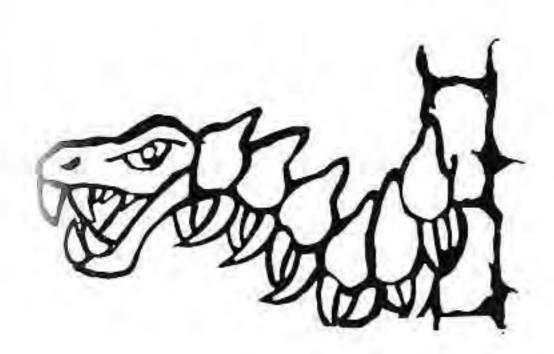
DRAGON SKULL
CANNON
400 points



AXE-MAN 500 points



GHOST 300 points



SKELE-DRAGON 1,000 points



GRIM REAPER 7,000 points



FRANKENSTEIN & IGOR 5,000 points



THE COUNT! 50,000 points



MUMMY MAN 3,000 points

100-POINT BONUS — awarded for capturing each of these items:

FIRE BALL
MUMMY
WRAPPINGS
BONE FROM
WHITE SKELETON
AXE-MAN'S AXE

THE WEAPONS


In addition to your Magic Whip, many other weapons are hidden along your path through the Castle. You're going to need them. Before playing, study this chart, so you'll know where to find your weapons, and how to use them.

WEAPON	ONSCREEN	WHERE TO LOOK	POWER	COMMENT
WATCH		Hidden on path or in creature	Stops enemy action (some exceptions)	Costs you 5 small hearts for each use
DAGGER		Hidden on path or in creature	Fast, accurate attack weapon	Makes target object dissappear
AXE	THE STATE OF THE PARTY OF THE P	Hidden on path or in creature	Slow but powerful attack weapon	
FIRE BOMB		Hidden on path or in creature	Splits the earth under target creature	Incinerates anything on path

WEAPON	ONSCREEN	WHERE TO LOOK	POWER	COMMENT	
BOOMERANG		Hidden on path or in creature	Powerful attack weapon comes back to your hand		
SMALL HEART	62	Hidden on path or in creature	Gives you one extra shot per weapon	You can stockpile as many hearts as	
LARGE HEART	6	Hidden on path or in creature	Gives you 5 extra shots per weapon	you find for extra firepower when you need it!	
CROSS		Hidden on path or in creature	Destroys all onscreen enemies		
INVISIBILITY POTION	50	Hidden on path or in creature	Renders you safe from harm for a few seconds		
MORNING STAR		Hidden on path or in creature	Increases power of Whip in 2 different stages	Short chain for 1st level, long chain for 2nd level boost	

WEAPON	ONSCREEN	WHERE TO LOOK	POWER	COMMENT
MONEY BAG		Hidden on path or in creature	Gives you free points	Red = 100 Blue = 400 White = 700
DOUBLE SHOT		Hidden on path, in creature or background	Allows use of throwing weapons twice in a row	These appear when you strike
TRIPLE SHOT		Hidden on path or in creature	Allows use of throwing weapons 3 times in a row	certain objects 10 times in a row
PORK CHOP		Hidden in background	Partially revives lost power	Appears with secret Whip stroke
MAGIC CRYSTAL		Capture from Head Creature in each stage	Completely revives all lost power	Can clear creatures from entire stage

WELCOME TO CASTLEVANIA!



Treat Your Konami Game Carefully

- This Konami Game Pak is a precision-crafted device with complex electronic circuitry. Avoid subjecting it to undue shock or extremes of temperature. Never attempt to open or dismantle the Game Pak.
- Do not touch the terminal leads or allow them to come into contact with water or the game circuitry will be damaged.
- Always make sure your NES Control Deck is SWITCHED OFF when inserting the Game Pak or removing it from the NES Control Deck.
- Never insert your fingers or any metal objects into the terminal portion of the expansion connector. This can result in malfunction or damage.

COMPLIANCE WITH FCC REGULATIONS

This equipment generates and uses radio frequency energy and if not installed and used properly, that is, in strict accordance with the manufacturer's instructions, may cause interference to radio and television reception. It has been type tested and found to comply with the limits for a Class B computing device in accordance with the specifications in Subpart J of Part 15 of FCC Rules, which are designed to provide reasonable protection against such interference in a residential installation. However, there is no guarantee that interference will not occur in a particular installation. If this equipment does cause interference to radio or television reception, which can be determined by turning the equipment off and on, the user is encouraged to try to correct the interference by one or more of the following measures:

- Reorient the receiving antenna
- Relocate the NES with respect to the receiver
- Move the NES away from the receiver
- Plug the NES into a different outlet so that computer and receiver are on different circuits.

If necessary, the user should consult the dealer or an experienced radio/television technician for additional suggestions. The user may find the following booklet prepared by the Federal Communications Commission helpful: How to Identify and Resolve Radio-TV Interference Problems. This booklet is available from the U.S. Government Printing Office, Washington, DC 20402. Stock No. 004-000-00345-4.

SCORES			



Konami® is a trademark of Konami Industry Co. Ltd. Castlevania™ is a trademark of Konami Inc.

Nintendo® and Nintendo Entertainment System™ are trademarks of Nintendo of America Inc.

© 1987 Konami Inc.